PHILIPS

World Federation of Pediatric Imaging (WFPI) Standard Pediatric MR protocols - 1.5T

ExamCard

MRI NetForum Team • Philips Healthcare • Netherlands

ExamCard

Achieva 1.5T, Ambition 1.5T Release 5 Abdomen, Body, Brain, Neuro, Oncology, ostec Pediatric, seizure, Spin whole body

ExamCard purpose

This is a set of 11 basic pediatric ExamCards for Philips 1.5T MR scanners with software release R5.3 and above. These ExamCards are based on recommendations by the World Federation of Pediatric Imaging (WFPI), covering various anatomies and indications:

- Rapid Brain
- Seizure Brain
- Hydrocephalus
- Tumor/Infection Brain
- Short Abdomen
- Long Abdomen
- Lymph Node screen
- Whole body screen
- Rapid Spine
- Tumor/Infection spine
- Osteomyelitis

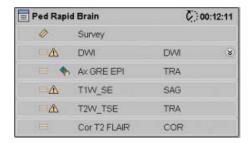
Click here to download all ExamCards for 1.5T and 3.0T

Please note that the ExamCards will be downloaded as a zip file.
You will need to unzip the ExamCards first, before you can use it on your MRI scanner.

These ExamCards are designed to work on most types of Philips 1.5T scanners and use common scan sequences and hardware.

Note: These ExamCards are currently being validated by a few WFPI participating Philips sites. If you are interested in providing feedback, please follow this link.

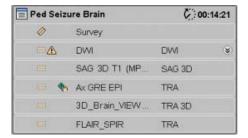
Pediatric Rapid Brain 1.5T



Download

Note: Change the "Save as Type" to "All Files" (default is "Text Document") to ensure that the ExamCard is saved in the correct format (.ExamCard).

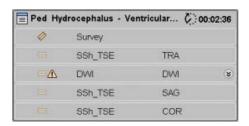
Pediatric Seizure Brain 1.5T



Download

Note: Change the "Save as Type" to "All Files" (default is "Text Document") to ensure that the ExamCard is saved in the correct format (.ExamCard).

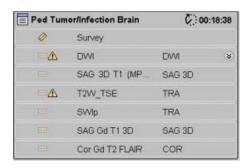
Pediatric Hydrocephalus 1.5T



Download

Note: Change the "Save as Type" to "All Files" (default is "Text Document") to ensure that the ExamCard is saved in the correct format (.ExamCard).

Pediatric Tumor/Infection Brain 1.5T



Download

Note: Change the "Save as Type" to "All Files" (default is "Text Document") to ensure that the ExamCard is saved in the correct format (.ExamCard).

Pediatric Short Abdomen 1.5T



Download

Note: Change the "Save as Type" to "All Files" (default is "Text Document") to ensure that the ExamCard is saved in the correct format (.ExamCard).

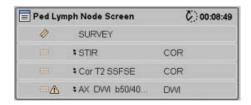
Pediatric Long Abdomen 1.5T



Download

Note: Change the "Save as Type" to "All Files" (default is "Text Document") to ensure that the ExamCard is saved in the correct format (.ExamCard).

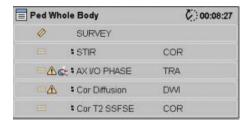
Pediatric Lymph node screen 1.5T



Download

Note: Change the "Save as Type" to "All Files" (default is "Text Document") to ensure that the ExamCard is saved in the correct format (.ExamCard).

Pediatric Whole body screen 1.5T



Download

Note: Change the "Save as Type" to "All Files" (default is "Text Document") to ensure that the ExamCard is saved in the correct format (.ExamCard).

Pediatric Rapid Spine 1.5T

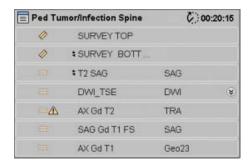


Download

Note: Change the "Save as Type" to "All Files" (default is "Text Document") to ensure that the ExamCard is saved in the

correct format (.ExamCard).

Pediatric Tumor/Infection Spine 1.5T



Download

Note: Change the "Save as Type" to "All Files" (default is "Text Document") to ensure that the ExamCard is saved in the correct format (.ExamCard).

Pediatric Osteomyelitis 1.5T



Download

Note: Change the "Save as Type" to "All Files" (default is "Text Document") to ensure that the ExamCard is saved in the correct format (.ExamCard).



World Federation of Pediatric Imaging (WFPI) Standard Pediatric MR protocols - 1.5T

This set of 11 basic pediatric ExamCards for Philips 1.5T MR scanners with release R5.3 and above is based on recommendations by the World Federation of Pediatric Imaging (WFPI) and covers various anatomies and indications.

MRI • ExamCard

By: MRI NetForum Te

On: Nov 25, 2019

Print

Contact | Philips | Terms of use

© Koninklijke Philips N.V., 2017. All rights reserved.

PHILIPS

World Federation of Pediatric Imaging (WFPI) Standard Pediatric MR protocols - 3.0T

ExamCard

MRI NetForum Team • Philips Healthcare • Netherlands

ExamCard

Achieva 3.0T, Elition, II Release 5 Abdomen, Body, Brain, Neuro, Oncology, ostec Pediatric, seizure, Spin whole body

ExamCard purpose

This is a set of 11 basic pediatric ExamCards for Philips 3.0T MR scanners with software release R5.3 and above. These ExamCards are based on recommendations by the World Federation of Pediatric Imaging (WFPI), covering various anatomies and indications:

- Rapid Brain
- Seizure Brain
- Hydrocephalus
- Tumor/Infection Brain
- Short Abdomen
- Long Abdomen
- Lymph Node screen
- Whole body screen
- Rapid Spine
- Tumor/Infection spine
- Osteomyelitis

These ExamCards are designed to work on most types of Philips 3.0T scanners and use common scan sequences and hardware.

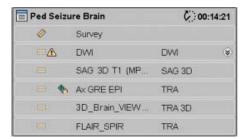
Note: These ExamCards are currently being validated by a few WFPI participating Philips sites. If you are interested in providing feedback, please follow this link.

Pediatric Rapid Brain 3.0T



Note: Change the "Save as Type" to "All Files" (default is "Text Document") to ensure that the ExamCard is saved in the correct format (.ExamCard)

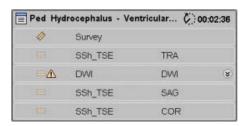
Pediatric Seizure Brain 3.0T



Download

Note: Change the "Save as Type" to "All Files" (default is "Text Document") to ensure that the ExamCard is saved in the correct format (.ExamCard).

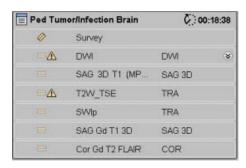
Pediatric Hydrocephalus 3.0T



Download

Note: Change the "Save as Type" to "All Files" (default is "Text Document") to ensure that the ExamCard is saved in the correct format (.ExamCard).

Pediatric Tumor/Infection Brain 3.0T



Download

Note: Change the "Save as Type" to "All Files" (default is "Text Document") to ensure that the ExamCard is saved in the correct format (.ExamCard).

Pediatric Short Abdomen 3.0T



Download

Note: Change the "Save as Type" to "All Files" (default is "Text Document") to ensure that the ExamCard is saved in the correct format (.ExamCard).

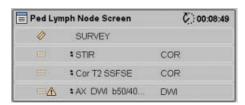
Pediatric Long Abdomen 3.0T



Download

Note: Change the "Save as Type" to "All Files" (default is "Text Document") to ensure that the ExamCard is saved in the correct format (.ExamCard).

Pediatric Lymph node screen 3.0T



Download

Note: Change the "Save as Type" to "All Files" (default is "Text Document") to ensure that the ExamCard is saved in the correct format (.ExamCard).

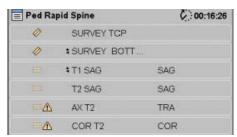
Pediatric Whole body screen 3.0T



Download

Note: Change the "Save as Type" to "All Files" (default is "Text Document") to ensure that the ExamCard is saved in the correct format (.ExamCard).

Pediatric Rapid Spine 3.0T

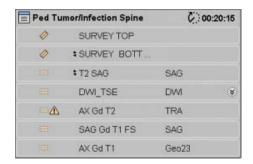


Download

Note: Change the "Save as Type" to "All Files" (default is "Text Document") to ensure that the ExamCard is saved in the

correct format (.ExamCard).

Pediatric Tumor/Infection Spine 3.0T



Download

Note: Change the "Save as Type" to "All Files" (default is "Text Document") to ensure that the ExamCard is saved in the correct format (.ExamCard).

Pediatric Osteomyelitis 3.0T



Download

Note: Change the "Save as Type" to "All Files" (default is "Text Document") to ensure that the ExamCard is saved in the correct format (.ExamCard).



World Federation of Pediatric Imaging (WFPI) Standard Pediatric MR protocols - 3.0T

This set of 11 basic pediatric ExamCards for Philips 3.0T MR scanners with release R5.3 and above is based on recommendations by the World Federation of Pediatric Imaging (WFPI) and covers various anatomies and indications.

MRI • ExamCard

By: MRI NetForum Te

On: Nov 25, 2019

Print

Contact | Philips | Terms of use

© Koninklijke Philips N.V., 2017. All rights reserved.